

10 Cubes

Puzzle Goal: Construct a pyramid with a triangular or a hexagonal base, and then return the parts back into

the box.

Materials: Padauk, ebony and plywood

Classification: Put-together






14 ASIDE

Make a 2x2x2 dice cube in a checkered pattern that holds its shape by only using two twists and one fold. The number of pips on each face must be 14. Puzzle Goal:

Materials: Hard foam and elastic

Classification: Sequential movement





8BOT

Puzzle Goal: Move the 8BOT from the starting position (yellow) to the final position (green).

The 8BOT must "stand" on one or two legs, and can "roll" in any direction as long as it is again supported on its legs in the new position. The 8BOT cannot roll off the edge of the board nor

onto any marble barriers. Multiple challenges are provided.

Materials: Wood, methacrylate and crystal balls

Classification: Sequential movement





A Maze in Torbus

Puzzle Goal:

Take apart by moving the inner twisted ring (Möbius ring) through a hidden maze cut into the

Anti-Möbius ring.

Materials:

Rosewood

Classification:

Take apart





Arnold Dozenegger 82%

Puzzle Goal: Pack all 12 disks flat into the ovoid tray.

Materials: Acrylics and felt

Classification: H/D ASS 2D



ASURA

Puzzle Goal: Disentangle the three pieces, and then reassemble the original form.

Materials: Polyurethane plastic

Classification: Disentanglement /TNG

Notes: The motivation of this puzzle came from the statue of Asura, an ancient Indian deity having three heads

and six arms. I was puzzled at recognizing which hands are attributed to each head.



Bank Heist

Puzzle Goal: Release the coin.

Materials: Bubinga, stainless steel, aluminum

Classification: Take-apart





Bricks

Puzzle Goal:

Pack all pieces into the box.

Materials:

Wood

Classification:

3-D packing

Notes:

This puzzle has the same structure as the Conway/Slothouber-Graatsma Puzzle, but scaled by 1.5x and 2x in two dimensions.





BurrNoose

Puzzle Goal: Remove the 6 pieces from the "noose" (the square rings around them), and then reassemble.

Materials: Walnut noose, with remaining pieces from wenge, padauk, bloodwood, rosewood, pau ferro and bocote

Classification: 3. 2 Interlocking solid - geometric object





CM13

Puzzle Goal: Assemble and disassemble using coordinate motion.

Materials: Walnut

Classification: INT-POLY



Colour Cube


Puzzle Goal: 1. Place the 24 magnetic tiles on the base cube so that all the edge colors match.

2. Place the 24 magnetic tiles on the base cube so that the edge colors do not match (ignoring

diagonals).

Materials: Polystyrene, tinplate, plastic film, card and magnetic rubber sheet

Classification: 1.3 Miscellaneous put-together/PAT.EDGE




Cross View

Puzzle Goal: 1. Put together the pieces into a lattice. (3 pieces will intersect the other 3 pieces at right angles.)

2. Put together the pieces into a lattice so that a tree and a house will appear in each frame (two in each direction).

Materials: Acrylic plastic

Classification: Interlocking solid (3.4)





Crossroad

Puzzle Goal: Place the five pieces flat onto the base of the tray.

Materials: Cherry wood

Classification: Put-together




Cube Puzzle

Puzzle Goal: Assemble the two pieces into a cube.

Materials: Nylon, selective laser sintering

Classification: Geometric assembly, put-together



Cubedron

Puzzle Goal: Arrange the five pyramids inside the sphere so that the colored edges match.

Materials: Polyurethane pyramids with paper stickers, inside an acrylic sphere

Classification: Sequential movement



Cubicula

Puzzle Goal: Make a cube, and other optional shapes.

Materials: Plum and maple

Classification: interlocking





Dango Box

Puzzle Goal:

Place all of the nine pieces into the box and close the lid properly.

Materials:

Dogwood pieces; kiri box

Classification:

1.2 3-D Assembly



Distorted Cogs

Puzzle Goal: Put the 16 distorted cogs into either side of the frame.

Materials: Rosewood, MDF

Classification: Put-together





Easy Eight / Hard Eight

Puzzle Goal:

Fit the letters E I G H T into the square (easy), and then into the oval (hard).

Materials:

Walnut and cherry

Classification:

Put-together





Elemental: Neon

Puzzle Goal: Using the three plungers, shuffle the pieces and then restore the original pattern.

Materials: 1/8" acrylic sheet

Classification: Sequential movement



Flag It

Puzzle Goal:

- 1. Connect the two ends (shown with large dots and hole) with the longest path possible (>120 units).
- 2. Connect the two ends with the shortest line possible (<30 units).


The path must go through all nine squares. The flag can be inserted in one of the starting positions, or the end can be used to trace your way through the puzzle.

Materials:

NZ Kauri

Classification:

Route finding





Gold Coast Parking Meter

Puzzle Goal: Insert the 10c coin inside the fully constructed parking meter. No external tools are necessary,

although you will have to find tools within, and determine how to use them.

Materials: Yellow leichhardt, and Mackay cedar

Classification: 2.1 Take-apart puzzle





Gravity Cube

Puzzle Goal: Disassemble the pieces of the cube. Nine moves are needed to remove the first piece, but none

of the pieces are moving!

Materials: Olive, zebrawood, bubinga, and modenia

Classification: Take apart





Great Balls of Fire!

Puzzle Goal: Open each of the balls, and the figures found inside.

The real reason why God gave you two hands and five fingers each...

Materials:

Various woods

Classification: 2.1





Handcuffs Puzzle

Puzzle Goal: Disentangle the two pieces.

Materials: Steel wire

Classification: Disentanglement puzzle



Heavy Headed Burr

Puzzle Goal: Disassemble and reassemble the 12-piece burr.

Materials: Oak, rosewood and zelkova

Classification: Interlocking





Ice-Bucket

Puzzle Goal:

Open the lid of the bucket.

Materials:

360 Brass

Classification:

OPN-BOX



Icosian Alchemy


Puzzle Goal: 1. Take apart and re-assemble with the maple on the outside (easier).

2. Re-assemble with the dark side out and make sure that there are five different alchemic

symbols at each pentagon.

Materials: Carpathian elm burr and maple

Classification: INT-POLY - Interlocking polyhedral






identica-L episode 0

Puzzle Goal: Arrange the four L-shaped pieces so that two identical 9-ominoes appear at the same time (one

is red and the other is white). Shapes may be rotated and/or reflected.

Materials: Wood

Classification: 1.1 2-Dimensional assembly



Iris Diamond

Puzzle Goal: The puzzle consists of two pieces, each made of two triangular tiles. Each tile is divided into nine

small triangles. Assemble the two pieces to form either a tetrahedron or a half-octahedron such

that no triangle shares a corner or an edge with a triangle of the same color.

Materials: Acrylic and paper tiles, fishing line

Classification: Put-together



Irmo box

Puzzle Goal: Remove the lid from the box.

Materials: Padauk, quilted maple, aluminum, brass, steel, acrylic

Classification: 2.1 Trick or secret opening box



L Puzzle

Puzzle Goal:

Assemble a 4x4x4 cube, or any of the following shapes: 2x2x1, 2x2x2, 2x2x3, 2x2x4, 2x2x5,


2x2x6, 2x3x3, 2x3x4, 3x3x4, using any or all of the enclosed pieces.

Materials:

Padauk, steel pin

Classification:

Put-together




la cerradura doble

Puzzle Goal: Remove the two keys.

Materials: Trispan stainless steel polycarbonate

Classification: Sequential movement





Magic Smile

Puzzle Goal: Each of the eight states of the puzzle shows one emotion (while the other side is scrambled):

happy (solved state), sad, shy, tired, silly, sick, evil, and angry.

The goal of this puzzle is to make Mr. Magic smile. Other challenges include to change Mr. Magic

from happy to sad (and vice versa) using only three moves.

Materials: Acrylic and paper tiles, fishing line

Classification: Sequential movement

Notes: Although the mechanism has been done before, it is the first time such an efficient theme is used.

Special creative artwork was designed to ensure a unique emotion for each position of the puzzle.




Martingar

Puzzle Goal: Disassemble the four dodecahedrons and re-assemble into a truncated octahedron.

Materials: Acrylic and ABS

Classification: Slocum 1.2 3-Dimensional assembly puzzle



Missyobako

Puzzle Goal: Get the cord out of the loop so you can remove the lid.

Materials: Ash, plywood

Classification: Disentanglement




Mozaniac Numbers

Puzzle Goal: Make the numbers 1 to 4 from the same six pieces.

Materials: Laminated paper

Classification: Slocum 1.2



ODD Puzzle

Puzzle Goal: Place all three pieces into the box so that none of them sticks out.

Materials: Pieces: rengas and movingui; box: oak and walnut

Classification: 1.2 3-Dimensional assembly



PENTAPARADOX-21

Puzzle Goal: Is it possible to add one more element (the cross) into the tray with 20 elements already filled?

Materials: Plastic

Classification: 2-D Packing

Notes: The pieces of the puzzle constitute a complete set of flattened pentominoes: 21 pieces. The chosen compression ratio of 17/25 enables the ambiguous tray dimensions. Beside the cross element, any

piece of the set can serve as the "extra" element to be added.



Penta-Puzzle

Puzzle Goal: Assemble the twelve pieces into a spheroid of six symmetrically interlocking pentagons.

Materials: Combination of six different woods and 24 magnets

Classification: Put-together interlocking burr, and dexterity



Ramanujan's Box


Puzzle Goal:

1729 is the Hardy-Ramanujan number: the smallest integer that is the sum of two positive cubes in two different ways. Assemble the 38 colored cuboids in the following three ways: a 9^3 cube and a 10^3 cube; a 12^3 cube and a 1^3 cube; and finally, a single $19 \times 13 \times 7$ cuboid. Each cuboid

must be in a single color.

Materials: Painted wood

Classification: Take-apart



rekubus

Puzzle Goal:

First, simply assemble a cube from the 38 pieces, and then assemble the cube so that each face


has each of the digits 1-9.

Materials:

Polystyrol

Classification:

Put-together



RondoMagic

Puzzle Goal: Manually reverse the three outer pieces of the path by 180 degrees to get the starting position,

and then restore the original path using the rotation tool (rotating three adjacent pieces

simultaneously).

Materials:

Birch plywood, acrylic, metal screws, magnets

Classification:

SEQ-RT2D





Secret Base

Puzzle Goal:

Find the two secret compartments.

Materials:

Shiuri cherry, oak, zebrawood, rengas, keyaki, and katura

Classification:

Take-apart

Notes:

The craftsman often watched TV robot animation. When a bad enemy destroys the town and the peace of the people, the shutter of a secret base that is hidden under the ground opens and a robot of the justice comes out to save the peace. It was an exciting scene. The shutter is the motif of this work.






Simple Zero

Puzzle Goal: Make the 2x3 pattern shown on the puzzle body. Note that the middle gaps in the long edges do

not fold.

Materials: Plastic board

Classification: Folding






Slide in Slide

Puzzle Goal: Swap the positions of the green and red pieces.

Materials: MDF board and acrylic

Classification: Sliding piece



Spade & Heart

Puzzle Goal: Use all four pieces to make a spade; then make the triangle "disappear" by using all four pieces

to make a heart.

Materials: Acrylite

Classification: 1.1 2-Dimensional assembly, and 8. vanishing





Straight Forward

Puzzle Goal: Move ball the bearing in a straight line from START to FINISH.

Materials: Queensland blackbean

Classification: Hidden mechanism



Sweet Deceiver

Puzzle Goal: Disassemble and reassemble the unusual Diagonal Burr.

Materials: Bocote, Peruvian walnut, and yellowheart

Classification: Slocum: 3.4 (Interlocking) burr



Tangerine

Puzzle Goal:

Take apart and put together.

Materials:

ABS plastic

Classification:

Take-apart



Tease

Puzzle Goal: Disassemble and reassemble the five pieces to form a cube.

Materials: Mahogany and Oak

Classification: INT - CART



Three Pyramids of Geezer

Puzzle Goal: Assemble the three sets of 6 ball-pentomino pieces to make three 4-level square-based

pyramids.

Materials: acrylic, polyethylene, and steel pins

Classification: Three-Dimensional Assembly

Notes: Special instructions for the white pieces: this pyramid requires a small amount of force to snap certain

pieces together, which is why it is made with steel joints. All pieces should retain their planar shape

throughout, so please try not to rotate or pull apart the joints.





V-CUBE 5

Puzzle Goal: 5x5x5 Rubik's Cube: rotate layers to randomize the faces, and then restore each face to a single


color.

Materials: ABS plastic and stickers

Classification: Sequential movement

Notes: Designers claim a new structural design, much sturdier and smoother than Rubik's or Eastsheen's

version of the puzzle.






V-CUBE 7

Puzzle Goal: 7x7x7 Rubik's Cube: rotate layers to randomize the faces, and then restore each face to a single

color.

Materials: ABS plastic and stickers

Classification: Sequential movement





Viking's Journey

Puzzle Goal:

Move the red tetrahex piece from the tail to the head of the ship. Pieces can only move whole

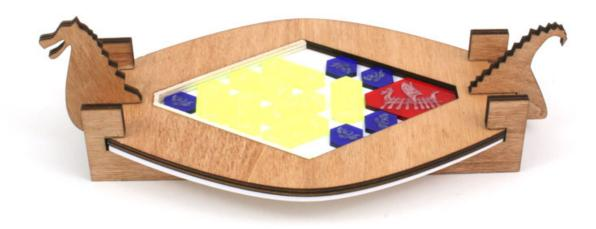
units in any of six hexagonal directions (no rotation).

Materials:

Laser cut Italian poplar plywood and acrylic in four colors

Classification:

5.3 Sliding piece



Woo Tuck Fook! The Vessel of Prosperity

Puzzle Goal: Open the vessel in three steps.

Materials: Australiana woods, electronics

Classification: Slocum 2.1





Zoo Panic!!

Puzzle Goal: Use the fences on the four transparent sheets to separate animals into pens containing only the

same species (and not separating adjacent animals of the same species).

Materials: Wooden tray, with paper polyester sheets

Classification: Put-together



